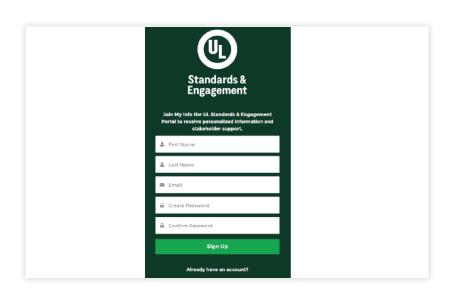


# How to Apply for TC Membership



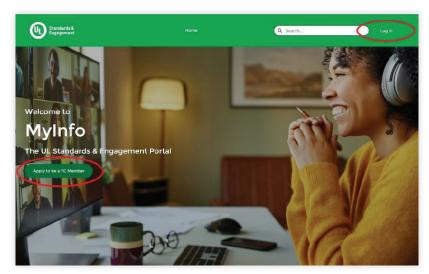


### Step 1:

Visit the ULSE MyInfo portal to create an account (safetyscience.my.site.com/MyInfo/s/)

To do so, you will need to enter your first name, last name, email address, and set a password.

Through the portal, you can maintain your contact information and apply to any technical committee of your choosing.



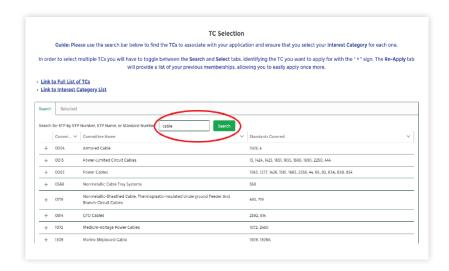


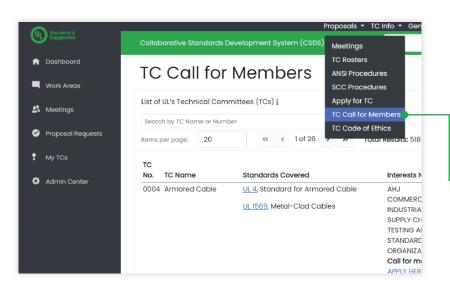
### Step 2:

Once you establish your account, you will be able to login and apply to be a TC member.



## How to Apply for TC Membership







On the TC Selection page, find TCs by searching in the following ways:

- Standard name
- Standard number
- TC number

## Step 4:

Once you select a TC an application will open. After you complete and submit your application, the TC chair will review it and notify you via email on the result.

## Step 5:

If your application is approved, you will automatically:

- Receive notification of TC meetings
- Have access to comment and vote on proposals for the standard(s) covered by the TC in CSDS
- Have access to the published UL Standard(s) covered by the TC

### Quick Tip:

The ULSE Collaborative Standards Development System (CSDS) lists TCs in need of members with links to apply. This can be accessed under the TC Info dropdown on CSDS.UL.org

For additional support please visit <u>ULSE.org/learn</u>